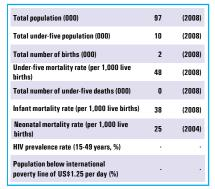
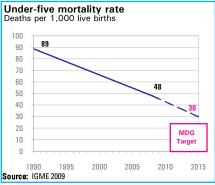
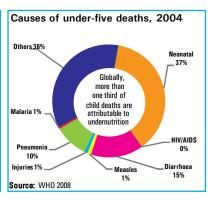


DEMOGRAPHICS

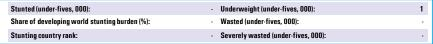


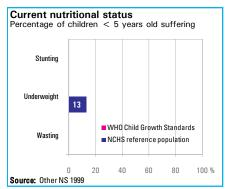


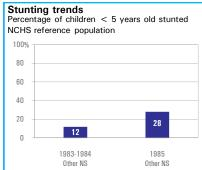


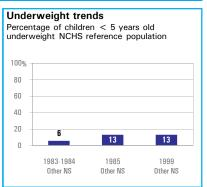
NUTRITIONAL STATUS





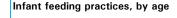




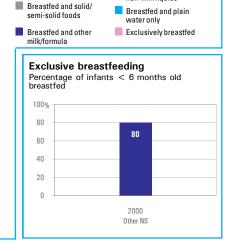


Breastfed and non-milk liquids

INFANT AND YOUNG CHILD FEEDING



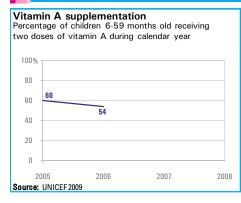
No Data




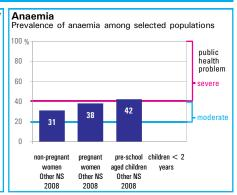
Weaned (not breastfed)

Kiribati

MICRONUTRIENTS





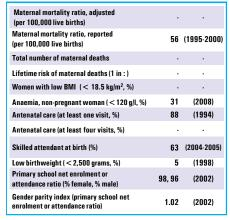


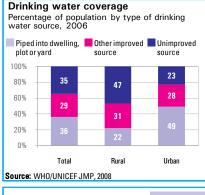
ESSENTIAL NUTRITION INTERVENTIONS DURING THE LIFE CYCLE



MATERNAL NUTRITION/HEALTH WATE

WATER AND SANITATION







Under-five deaths caused by:

Diarrhoea:

15% Pneumonia:

DISPARITIES IN NUTRITION

Indicator	Gender			Residence			Wealth quintile						
	Male	Female	Ratio of male to female	Urban	Rural	Ratio of urban to rural	Poorest	Second	Middle	Fourth	Richest	Ratio of richest to poorest	Source
Stunting prevalence (WHO Child Growth Standards, %)	-				-	•						•	
Underweight prevalence (WHO Child Growth Standards, %)	-											•	
Wasting prevalence (WHO Child Growth Standards, %)	-				-	-						-	
Infants not weighed at birth (%)					-								
Early initiation of breastfeeding (%)	-	-		-	-		-	-					
Women with low BMI (< 18.5 kg/m², %)	-	-					-	-					•