

July 1, 2023; page 1

WHO and UNICEF estimates of national immunization coverage - next revision available July $15,\,2024$

BACKGROUND NOTE: Each year WHO and UNICEF jointly review reports submitted by Member States regarding national immunization coverage, finalized survey reports as well as data from the published and grey literature. Based on these data, with due consideration to potential biases and the views of local experts, WHO and UNICEF attempt to distinguish between situations where the available empirical data accurately reflect immunization system performance and those where the data are likely to be compromised and present a misleading view of immunization coverage while jointly estimating the most likely coverage levels for each country.

WHO and UNICEF estimates are country-specific; that is to say, each country's data are reviewed individually, and data are not borrowed from other countries in the absence of data. Estimates are not based on ad hoc adjustments to reported data; in some instances empirical data are available from a single source, usually the nationally reported coverage data. In cases where no data are available for a given country/vaccine/year combination, data are considered from earlier and later years and interpolated to estimate coverage for the missing year(s). In cases where data sources are mixed and show large variation, an attempt is made to identify the most likely estimate with consideration of the possible biases in available data. For methods see:

- *Burton et al. 2009. WHO and UNICEF estimates of national infant immunization coverage: methods and processes.
- *Burton et al. 2012. A formal representation of the WHO and UNICEF estimates of national immunization coverage: a computational logic approach.
- *Brown et al. 2013. An introduction to the grade of confidence used to characterize uncertainty around the WHO and UNICEF estimates of national immunization coverage.

DATA SOURCES.

- ADMINISTRATIVE coverage: Reported by national authorities and based on aggregated administrative reports from health service providers on the number of vaccinations administered during a given period (numerator data) and reported target population data (denominator data). May be biased by inaccurate numerator and/or denominator data.
- OFFICIAL coverage: Estimated coverage reported by national authorities that reflects their assessment of the most likely coverage based on any combination of administrative coverage, survey-based estimates or other data sources or adjustments. Approaches to determine OFFICIAL coverage may differ across countries.
- SURVEY coverage: Based on estimated coverage from population-based household surveys among children aged 12-23 months or 24-35 months following a review of survey methods and results. Information is based on the combination of vaccination history from documented evidence or caregiver recall. Survey results are considered for the appropriate birth cohort based on the period of data collection.

ABBREVIATIONS

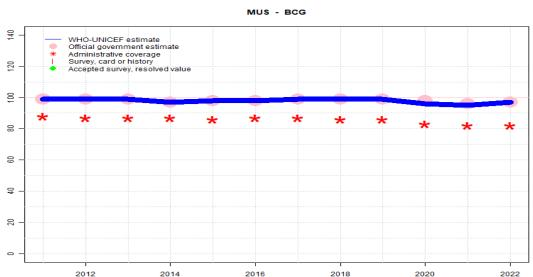
- $\mathbf{BCG:}\,$ percentage of births who received one dose of Bacillus Calmette Guerin vaccine.
- DTP1 / DTP3: percentage of surviving infants who received the 1st / 3rd dose, respectively, of diphtheria and tetanus toxoid with pertussis containing vaccine.
- Pol3: percentage of surviving infants who received the 3rd dose of polio containing vaccine. May be either oral or inactivated polio vaccine.
- IPV1: percentage of surviving infants who received at least one dose of inactivated polio vaccine. In countries utilizing an immunization schedule recommending either (i) a primary series of three doses of oral polio vaccine (OPV) plus at least one dose of IPV where OPV is included in routine

immunization and/or campaign or (ii) a sequential schedule of IPV followed by OPV, WHO and UNICEF estimates for IPV1 reflect coverage with at least one routine dose of IPV among infants <1 year of age among countries. For countries utilizing IPV containing vaccine use only, i.e., no recommended dose of OPV, the WHO and UNICEF estimate for IPV1 corresponds to coverage for the 1st dose of IPV.

Production of IPV coverage estimates, which begins in 2015, results in no change of the estimated coverage levels for the 3rd dose of polio (Pol3). For countries recommending routine immunization with a primary series of three doses of IPV alone, WHO and UNICEF estimated Pol3 coverage is equivalent to estimated coverage with three doses of IPV. For countries with a sequential schedule, estimated Pol3 coverage is based on that for the 3rd dose of polio vaccine regardless of vaccine type.

- MCV1: percentage of surviving infants who received the 1st dose of measles containing vaccine. In countries where the national schedule recommends the 1st dose of MCV at 12 months or later based on the epidemiology of disease in the country, coverage estimates reflect the percentage of children who received the 1st dose of MCV as recommended.
- MCV2: percentage of children who received the 2nd dose of measles containing vaccine according to the nationally recommended schedule.
- RCV1: percentage of surviving infants who received the 1st dose of rubella containing vaccine. Co verage estimates are based on WHO and UNICEF estimates of coverage for the dose of measles containing vaccine that corresponds to the first measles-rubella combination vaccine. Nationally reported coverage of RCV is not taken into consideration nor are the data represented in the accompanying graph and data table.
- **HepBB:** percentage of births which received a dose of hepatitis B vaccine within 24 hours of delivery. Estimates of hepatitis B birth dose coverage are produced only for countries with a universal birth dose policy. Estimates are not produced for countries that recommend a birth dose to infants born to HepB virus-infected mothers only or where there is insufficient information to determine whether vaccination is within 24 hours of birth.
- **HepB3:** percentage of surviving infants who received the 3rd dose of hepatitis B containing vaccine following the birth dose.
- **Hib3:** percentage of surviving infants who received the 3rd dose of Haemophilus influenzae type b containing vaccine.
- RotaC: percentage of surviving infants who received the final recommended dose of rotavirus vaccine, which can be either the 2nd or the 3rd dose depending on the vaccine.
- PcV3: percentage of surviving infants who received the 3rd dose of pneumococcal conjugate vaccine. In countries where the national schedule recommends two doses during infancy and a booster dose at 12 months or later based on the epidemiology of disease in the country, coverage estimates may reflect the percentage of surviving infants who received two doses of PcV prior to the 1st birthday.
- **YFV:** percentage of surviving infants who received one dose of yellow fever vaccine in countries where YFV is part of the national immunization schedule for children or is recommended in at risk areas; coverage estimates are annualized for the entire cohort of surviving infants.

Disclaimer: All reasonable precautions have been taken by the World Health Organization and United Nations Children's Fund to verify the information contained in this publication. However, the published material is being distributed without warranty of any kind, either expressed or implied. The responsibility for the interpretation and use of the material lies with the reader. In no event shall the World Health Organization or United Nations Children's Fund be liable for damages arising from its use.



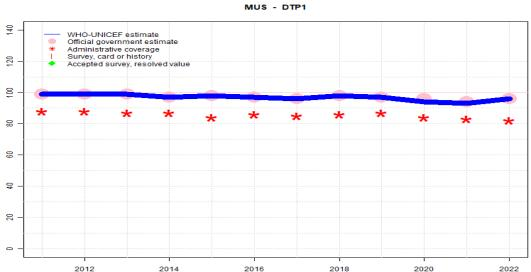
	2011	2012	2013	2014	2015	2016	2017	2018	2019	2020	2021	2022
Estimate	99	99	99	97	98	98	99	99	99	96	95	97
Estimate GoC	•	•	•	•	•	•	•	•	•	•	•	•
Official	99	99	99	97	98	98	99	99	99	98	96	97
Administrative	88	87	87	87	86	87	87	86	86	83	82	82
Survey	NA											

- ••• Estimate is supported by reported data [R+], coverage recalculated with an independent denominator from the World Population Prospects: 2022 revision from the UN Population Division (D+), and at least one supporting survey within 2 years [S+]. While well supported, the estimate still carries a risk of being wrong.
- •• Estimate is supported by at least one data source; [R+], [S+], or [D+]; and no data source, [R-], [D-], or [S-], challenges the estimate.
- There are no directly supporting data; or data from at least one source; [R-], [D-], [S-]; challenge the estimate.

In all cases these estimates should be used with caution and should be assessed in light of the objective for which they are being used.

- 2022: Estimate informed by reported data. National estimates are adjusted to include immunizations occurring in the private sector. No nationally representative household survey within the last 5 years. WHO and UNICEF are aware of a planned national EPI coverage survey and await the final results. Reported official coverage reflects the contribution of services delivered in the private sector beyond those provided in the public sector. Estimate challenged by: D-
- 2021: The 2021 estimated coverage is based on difference in administrative coverage between 2020 and 2021 applied to the 2020 estimated coverage. National estimates are adjusted to include immunizations occurring in the private sector. Official estimate excluded because of the unexplained difference between administrative and official coverage, which is inconsistent across vaccine doses. Estimate challenged by: D-R-
- 2020: Estimate based on difference in administrative coverage between 2019 and 2020 applied to the 2019 estimated coverage. National estimates are adjusted to include immunizations occurring in the private sector. Official estimate excluded because the difference between administrative and official coverage is unexplained. Official coverage estimates present an inconsistent trend between 2019 and 2020. Estimate challenged by: D-R-
- 2019: Estimate informed by reported data. National estimates are adjusted to include immunizations occurring in the private sector. Estimate challenged by: D-
- 2018: Estimate informed by reported data. National estimates are adjusted to include immunizations occurring in the private sector. Estimate challenged by: D-
- 2017: Estimate informed by reported data. National estimates are adjusted to include immunizations occurring in the private sector. Estimate challenged by: D-
- 2016: Estimate informed by reported data. National estimates are adjusted to include immunizations occurring in the private sector. Estimate challenged by: D-
- 2015: Estimate informed by reported data. National estimates are adjusted to include immunizations occurring in the private sector. Estimate challenged by: D-
- 2014: Estimate informed by reported data. National estimates are adjusted to include immunizations occurring in the private sector. Estimate challenged by: D-
- 2013: Estimate informed by reported data. National estimates are adjusted to include immunizations occurring in the private sector. Estimate challenged by: D-
- 2012: Estimate informed by reported data. National estimates are adjusted to include immunizations occurring in the private sector. Estimate challenged by: D-
- 2011: Estimate informed by reported data. National estimates are adjusted to include immunizations occurring in the private sector. Estimate challenged by: D-

Mauritius - DTP1



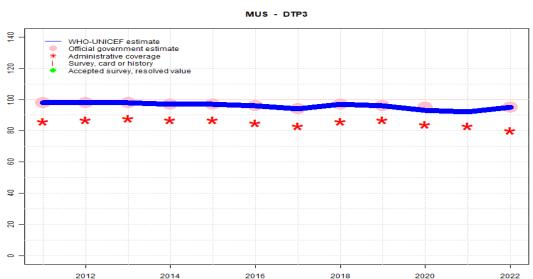
	2011	2012	2013	2014	2015	2016	2017	2018	2019	2020	2021	2022
Estimate	99	99	99	97	98	97	96	98	97	94	93	96
Estimate GoC	•	•	•	•	•	•	•	•	•	•	•	•
Official	99	99	99	97	98	97	96	98	97	96	94	96
Administrative	88	88	87	87	84	86	85	86	87	84	83	82
Survey	NA											

The WHO and UNICEF estimates of national immunization coverage (wuenic) are based on data and information that are of varying, and, in some instances, unknown quality. Beginning with the 2011 revision we describe the grade of confidence (GoC) we have in these estimates. As there is no underlying probability model upon which the estimates are based, we are unable to present classical measures of uncertainty, e.g., confidence intervals. Moreover, we have chosen not to make subjective estimates of plausibility/certainty ranges around the coverage. The GoC reflects the degree of empirical support upon which the estimates are based. It is not a judgment of the quality of data reported by national authorities.

- ••• Estimate is supported by reported data [R+], coverage recalculated with an independent denominator from the World Population Prospects: 2022 revision from the UN Population Division (D+), and at least one supporting survey within 2 years [S+]. While well supported, the estimate still carries a risk of being wrong.
- •• Estimate is supported by at least one data source; [R+], [S+], or [D+]; and no data source, [R-], [D-], or [S-], challenges the estimate.
- There are no directly supporting data; or data from at least one source; [R-], [D-], [S-]; challenge the estimate.

In all cases these estimates should be used with caution and should be assessed in light of the objective for which they are being used.

- 2022: Estimate informed by reported data. National estimates are adjusted to include immunizations occurring in the private sector. No nationally representative household survey within the last 5 years. WHO and UNICEF are aware of a planned national EPI coverage survey and await the final results. Reported official coverage reflects the contribution of services delivered in the private sector beyond those provided in the public sector. Estimate challenged by: D-
- 2021: The 2021 estimated coverage is based on difference in administrative coverage between 2020 and 2021 applied to the 2020 estimated coverage. National estimates are adjusted to include immunizations occurring in the private sector. Official estimate excluded because of the unexplained difference between administrative and official coverage, which is inconsistent across vaccine doses. Estimate challenged by: D-R-
- 2020: Estimate based on difference in administrative coverage between 2019 and 2020 applied to the 2019 estimated coverage. National estimates are adjusted to include immunizations occurring in the private sector. Official estimate excluded because the difference between administrative and official coverage is unexplained. Official coverage estimates present an inconsistent trend between 2019 and 2020. Estimate challenged by: R-
- 2019: Estimate informed by reported data. National estimates are adjusted to include immunizations occurring in the private sector. Estimate challenged by: D-
- 2018: Estimate informed by reported data. National estimates are adjusted to include immunizations occurring in the private sector. Estimate challenged by: D-
- 2017: Estimate informed by reported data. National estimates are adjusted to include immunizations occurring in the private sector. Estimate challenged by: D-
- 2016: Estimate informed by reported data. Programme reports one month vaccine stockout. National estimates are adjusted to include immunizations occurring in the private sector. Estimate challenged by: D-
- 2015: Estimate informed by reported data. National estimates are adjusted to include immunizations occurring in the private sector. Estimate challenged by: D-
- 2014: Estimate informed by reported data. National estimates are adjusted to include immunizations occurring in the private sector. Estimate challenged by: D-
- 2013: Estimate informed by reported data. National estimates are adjusted to include immunizations occurring in the private sector. Estimate challenged by: D-
- 2012: Estimate informed by reported data. National estimates are adjusted to include immunizations occurring in the private sector. Estimate challenged by: D-
- 2011: Estimate informed by reported data. National estimates are adjusted to include immunizations occurring in the private sector. Estimate challenged by: D-

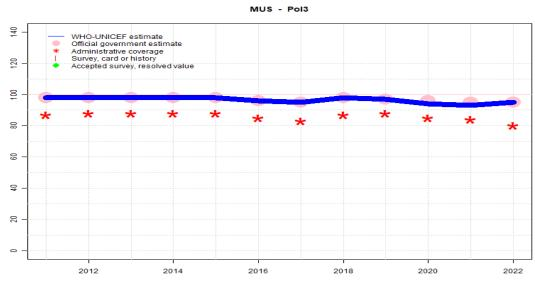


	2011	2012	2013	2014	2015	2016	2017	2018	2019	2020	2021	2022
Estimate	98	98	98	97	97	96	94	97	96	93	92	95
Estimate GoC	•	•	•	•	•	•	•	•	•	•	•	•
Official	98	98	98	97	97	96	94	97	96	95	NA	95
Administrative	86	87	88	87	87	85	83	86	87	84	83	80
Survey	NA											

- ••• Estimate is supported by reported data [R+], coverage recalculated with an independent denominator from the World Population Prospects: 2022 revision from the UN Population Division (D+), and at least one supporting survey within 2 years [S+]. While well supported, the estimate still carries a risk of being wrong.
- •• Estimate is supported by at least one data source; [R+], [S+], or [D+]; and no data source, [R-], [D-], or [S-], challenges the estimate.
- There are no directly supporting data; or data from at least one source; [R-], [D-], [S-]; challenge the estimate.

In all cases these estimates should be used with caution and should be assessed in light of the objective for which they are being used.

- 2022: Estimate informed by reported data. National estimates are adjusted to include immunizations occurring in the private sector. No nationally representative household survey within the last 5 years. WHO and UNICEF are aware of a planned national EPI coverage survey and await the final results. Reported official coverage reflects the contribution of services delivered in the private sector beyond those provided in the public sector. Estimate challenged by: D-
- 2021: The 2021 estimated coverage is based on difference in administrative coverage between 2020 and 2021 applied to the 2020 estimated coverage. National estimates are adjusted to include immunizations occurring in the private sector. Official estimate excluded because of the unexplained difference between administrative and official coverage, which is inconsistent across vaccine doses. Estimate challenged by: D-R-
- 2020: Estimate based on difference in administrative coverage between 2019 and 2020 applied to the 2019 estimated coverage. National estimates are adjusted to include immunizations occurring in the private sector. Official estimate excluded because the difference between administrative and official coverage is unexplained. Official coverage estimates present an inconsistent trend between 2019 and 2020. Estimate challenged by: R-
- 2019: Estimate informed by reported data. National estimates are adjusted to include immunizations occurring in the private sector. Estimate challenged by: D-
- 2018: Estimate informed by reported data. National estimates are adjusted to include immunizations occurring in the private sector. Estimate challenged by: D-
- 2017: Estimate informed by reported data. National estimates are adjusted to include immunizations occurring in the private sector. Estimate challenged by: D-
- 2016: Estimate informed by reported data. Programme reports one month vaccine stockout. National estimates are adjusted to include immunizations occurring in the private sector. Estimate challenged by: D-
- 2015: Estimate informed by reported data. National estimates are adjusted to include immunizations occurring in the private sector. Estimate challenged by: D-
- 2014: Estimate informed by reported data. National estimates are adjusted to include immunizations occurring in the private sector. Estimate challenged by: D-
- 2013: Estimate informed by reported data. National estimates are adjusted to include immunizations occurring in the private sector. Estimate challenged by: D-
- 2012: Estimate informed by reported data. National estimates are adjusted to include immunizations occurring in the private sector. Estimate challenged by: D-
- 2011: Estimate informed by reported data. National estimates are adjusted to include immunizations occurring in the private sector. Estimate challenged by: D-



	2011	2012	2013	2014	2015	2016	2017	2018	2019	2020	2021	2022
Estimate	98	98	98	98	98	96	95	98	97	94	93	95
Estimate GoC	•	•	•	•	•	•	•	•	•	•	•	•
Official	98	98	98	98	98	96	95	98	97	96	95	95
Administrative	87	88	88	88	88	85	83	87	88	85	84	80
Survey	NA											

- ••• Estimate is supported by reported data [R+], coverage recalculated with an independent denominator from the World Population Prospects: 2022 revision from the UN Population Division (D+), and at least one supporting survey within 2 years [S+]. While well supported, the estimate still carries a risk of being wrong.
- •• Estimate is supported by at least one data source; [R+], [S+], or [D+]; and no data source, [R-], [D-], or [S-], challenges the estimate.
- There are no directly supporting data; or data from at least one source; [R-], [D-], [S-]; challenge the estimate.

In all cases these estimates should be used with caution and should be assessed in light of the objective for which they are being used.

- 2022: Estimate informed by reported data. National estimates are adjusted to include immunizations occurring in the private sector. No nationally representative household survey within the last 5 years. WHO and UNICEF are aware of a planned national EPI coverage survey and await the final results. Reported official coverage reflects the contribution of services delivered in the private sector beyond those provided in the public sector. Estimate challenged by: D-
- 2021: The 2021 estimated coverage is based on difference in administrative coverage between 2020 and 2021 applied to the 2020 estimated coverage. National estimates are adjusted to include immunizations occurring in the private sector. Official estimate excluded because of the unexplained difference between administrative and official coverage, which is inconsistent across vaccine doses. Estimate challenged by: D-R-
- 2020: Estimate based on difference in administrative coverage between 2019 and 2020 applied to the 2019 estimated coverage. National estimates are adjusted to include immunizations occurring in the private sector. Official estimate excluded because the difference between administrative and official coverage is unexplained. Official coverage estimates present an inconsistent trend between 2019 and 2020. Estimate challenged by: R-
- 2019: Estimate informed by reported data. National estimates are adjusted to include immunizations occurring in the private sector. Estimate challenged by: D-
- 2018: Estimate informed by reported data. National estimates are adjusted to include immunizations occurring in the private sector. Estimate challenged by: D-
- 2017: Estimate informed by reported data. National estimates are adjusted to include immunizations occurring in the private sector. Estimate challenged by: D-
- 2016: Estimate informed by reported data. National estimates are adjusted to include immunizations occurring in the private sector. Estimate challenged by: D-
- 2015: Estimate informed by reported data. National estimates are adjusted to include immunizations occurring in the private sector. Estimate challenged by: D-
- 2014: Estimate informed by reported data. National estimates are adjusted to include immunizations occurring in the private sector. Estimate challenged by: D-
- 2013: Estimate informed by reported data. National estimates are adjusted to include immunizations occurring in the private sector. Estimate challenged by: D-
- 2012: Estimate informed by reported data. National estimates are adjusted to include immunizations occurring in the private sector. Estimate challenged by: D-
- 2011: Estimate informed by reported data. National estimates are adjusted to include immunizations occurring in the private sector. Estimate challenged by: D-



	2011	2012	2013	2014	2015	2016	2017	2018	2019	2020	2021	2022
Estimate	NA	NA	NA	NA	NA	96	95	98	97	94	93	96
Estimate GoC	NA	NA	NA	NA	NA	•	•	•	•	•	•	•
Official	NA	NA	NA	NA	NA	96	95	98	97	95	93	96
Administrative	NA	NA	NA	NA	NA	85	83	86	87	84	83	82
Survey	NA											

- ••• Estimate is supported by reported data [R+], coverage recalculated with an independent denominator from the World Population Prospects: 2022 revision from the UN Population Division (D+), and at least one supporting survey within 2 years [S+]. While well supported, the estimate still carries a risk of being wrong.
- •• Estimate is supported by at least one data source; [R+], [S+], or [D+]; and no data source, [R-], [D-], or [S-], challenges the estimate.
- There are no directly supporting data; or data from at least one source; [R-], [D-], [S-]; challenge the estimate.

In all cases these estimates should be used with caution and should be assessed in light of the objective for which they are being used.

Description:

Estimates for a dose of inactivated polio vaccine (IPV) begin in 2015 following the Global Polio Eradication Initiative's Polio Eradication and Endgame Strategic Plan: 2013-2018 which recommended at least one full dose or two fractional doses of IPV into routine immunization schedules as a strategy to mitigate the potential consequences should any re-emergence of type 2 poliovirus occur following the planned withdrawal of Sabin type 2 strains from oral polio vaccine (OPV).

2022: Estimate informed by reported data. National estimates are adjusted to include immunizations occurring in the private sector. No nationally representative household survey within the last 5 years. WHO and UNICEF are aware of a planned national EPI coverage survey and await the final results. Reported official coverage reflects the contribution of services delivered in the private sector beyond those provided in the public sector. Estimate challenged by: D-

2021: The 2021 estimated coverage is based on difference in administrative coverage between 2020 and 2021 applied to the 2020 estimated coverage. National estimates are adjusted to include immunizations occurring in the private sector. Official estimate excluded because of the unexplained difference between administrative and official coverage, which is inconsistent across vaccine doses. Estimate challenged by: D-R-

2020: Estimate based on difference in administrative coverage between 2019 and 2020 applied to the 2019 estimated coverage. National estimates are adjusted to include immunizations occurring in the private sector. Official estimate excluded because the difference between administrative and official coverage is unexplained. Official coverage estimates present an inconsistent trend between 2019 and 2020. Estimate challenged by: R-

2019: Estimate informed by reported data. National estimates are adjusted to include immunizations occurring in the private sector. Estimate challenged by: D-

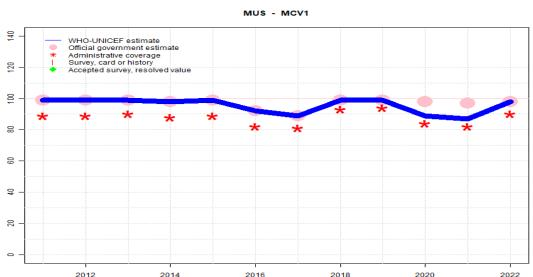
2018: Estimate informed by reported data. National estimates are adjusted to include immunizations occurring in the private sector. Estimate challenged by: D-

2017: Estimate informed by reported data. National estimates are adjusted to include immunizations occurring in the private sector. Estimate challenged by: D-

2016: Estimate informed by reported data. Inactivated polio vaccine introduced in November 2015. Reporting began in 2016. National estimates are adjusted to include immunizations occurring in the private sector. Estimate challenged by: D-

2022

2020



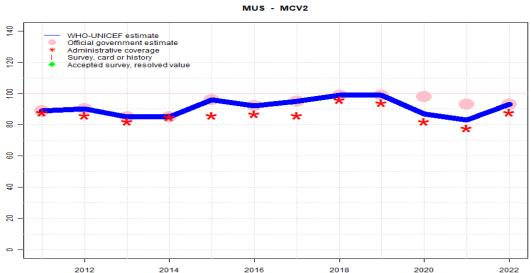
	2011	2012	2013	2014	2015	2016	2017	2018	2019	2020	2021	2022
Estimate	99	99	99	98	99	92	89	99	99	89	87	98
Estimate GoC	•	•	•	•	•	•	••	••	••	•	•	•
Official	99	99	99	98	99	92	89	99	99	98	97	98
Administrative	89	89	90	88	89	82	81	93	94	84	82	90
Survey	NA											

The WHO and UNICEF estimates of national immunization coverage (wuenic) are based on data and information that are of varying, and, in some instances, unknown quality. Beginning with the 2011 revision we describe the grade of confidence (GoC) we have in these estimates. As there is no underlying probability model upon which the estimates are based, we are unable to present classical measures of uncertainty, e.g., confidence intervals. Moreover, we have chosen not to make subjective estimates of plausibility/certainty ranges around the coverage. The GoC reflects the degree of empirical support upon which the estimates are based. It is not a judgment of the quality of data reported by national authorities.

- ••• Estimate is supported by reported data [R+], coverage recalculated with an independent denominator from the World Population Prospects: 2022 revision from the UN Population Division (D+), and at least one supporting survey within 2 years [S+]. While well supported, the estimate still carries a risk of being wrong.
- •• Estimate is supported by at least one data source; [R+], [S+], or [D+]; and no data source, [R-], [D-], or [S-], challenges the estimate.
- There are no directly supporting data; or data from at least one source; [R-], [D-], [S-]; challenge the estimate.

In all cases these estimates should be used with caution and should be assessed in light of the objective for which they are being used.

- 2022: Estimate informed by reported data. National estimates are adjusted to include immunizations occurring in the private sector. No nationally representative household survey within the last 5 years. WHO and UNICEF are aware of a planned national EPI coverage survey and await the final results. Reported official coverage reflects the contribution of services delivered in the private sector beyond those provided in the public sector. Estimate challenged by: D-
- 2021: The 2021 estimated coverage is based on difference in administrative coverage between 2020 and 2021 applied to the 2020 estimated coverage. Programme reports a four months vaccine stockout. National estimates are adjusted to include immunizations occurring in the private sector. Official estimate excluded because of the unexplained difference between administrative and official coverage, which is inconsistent across vaccine doses. Estimate of 87 percent changed from previous revision value of 77 percent. Estimate challenged by: R-
- 2020: Estimate based on difference in administrative coverage between 2019 and 2020 applied to the 2019 estimated coverage. National estimates are adjusted to include immunizations occurring in the private sector. Official estimate excluded because the difference between administrative and official coverage is unexplained. Official coverage estimates present an inconsistent trend between 2019 and 2020. Estimate challenged by: R-
- 2019: Estimate informed by reported data. National estimates are adjusted to include immunizations occurring in the private sector. GoC=R+ D+
- 2018: Estimate informed by reported data. National estimates are adjusted to include immunizations occurring in the private sector. GoC=R+ D+
- 2017: Estimate informed by reported data. National estimates are adjusted to include immunizations occurring in the private sector. GoC=R+ D+
- 2016: Estimate informed by reported data. National estimates are adjusted to include immunizations occurring in the private sector. Estimate challenged by: D-
- 2015: Estimate informed by reported data. National estimates are adjusted to include immunizations occurring in the private sector. Estimate challenged by: D-
- 2014: Estimate informed by reported data. National estimates are adjusted to include immunizations occurring in the private sector. Estimate challenged by: D-
- 2013: Estimate informed by reported data. National estimates are adjusted to include immunizations occurring in the private sector. Estimate challenged by: D-
- 2012: Estimate informed by reported data. National estimates are adjusted to include immunizations occurring in the private sector. Estimate challenged by: D-
- 2011: Estimate informed by reported data. National estimates are adjusted to include immunizations occurring in the private sector. Estimate challenged by: D-



	2011	2012	2013	2014	2015	2016	2017	2018	2019	2020	2021	2022
Estimate	89	90	85	85	96	92	95	99	99	87	83	93
Estimate GoC	••	••	••	•	••	••	•	•	••	•	•	•
Official	89	90	85	85	96	92	95	99	99	98	93	93
Administrative	88	86	82	85	86	87	86	96	94	82	78	88
Survey	NA											

- ••• Estimate is supported by reported data [R+], coverage recalculated with an independent denominator from the World Population Prospects: 2022 revision from the UN Population Division (D+), and at least one supporting survey within 2 years [S+]. While well supported, the estimate still carries a risk of being wrong.
- •• Estimate is supported by at least one data source; [R+], [S+], or [D+]; and no data source, [R-], [D-], or [S-], challenges the estimate.
- There are no directly supporting data; or data from at least one source; [R-], [D-], [S-]; challenge the estimate.

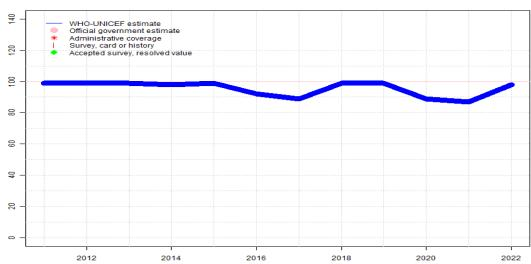
In all cases these estimates should be used with caution and should be assessed in light of the objective for which they are being used.

Description:

Coverage estimates for the second dose of measles containing vaccine are for children by the nationally recommended age.

- 2022: Estimate informed by reported data. National estimates are adjusted to include immunizations occurring in the private sector. No nationally representative household survey within the last 5 years. WHO and UNICEF are aware of a planned national EPI coverage survey and await the final results. Reported official coverage reflects the contribution of services delivered in the private sector beyond those provided in the public sector. Estimate challenged by: D-
- 2021: The 2021 estimated coverage informed by difference in administrative coverage between 2020 and 2021 applied to the 2020 estimated coverage. Programme reports a four months vaccine stockout. National estimates are adjusted to include immunizations occurring in the private sector. Official estimate excluded because of the unexplained difference between administrative and official coverage, which is inconsistent across vaccine doses. Estimate of 83 percent changed from previous revision value of 64 percent. Estimate challenged by: R-
- 2020: Estimate based on difference in administrative coverage between 2019 and 2020 applied to the 2019 estimated coverage. National estimates are adjusted to include immunizations occurring in the private sector. Official estimate excluded because the difference between administrative and official coverage is unexplained. Official coverage estimates present an inconsistent trend between 2019 and 2020. Estimate challenged by: R-
- 2019: Estimate informed by reported data. National estimates are adjusted to include immunizations occurring in the private sector. GoC=R+D+
- 2018: Estimate informed by reported data. National estimates are adjusted to include immunizations occurring in the private sector. Estimate challenged by: D-
- 2017: Estimate informed by reported data. National estimates are adjusted to include immunizations occurring in the private sector. Estimate challenged by: D-
- 2016: Estimate informed by reported data. National estimates are adjusted to include immunizations occurring in the private sector. GoC=R+D+
- 2015: Estimate informed by reported data. National estimates are adjusted to include immunizations occurring in the private sector. GoC=R+ D+
- 2014: Estimate informed by reported data. National estimates are adjusted to include immunizations occurring in the private sector. Estimate challenged by: D-
- 2013: Estimate informed by reported data. National estimates are adjusted to include immunizations occurring in the private sector. GoC=R+ D+
- 2012: Estimate informed by reported data. National estimates are adjusted to include immunizations occurring in the private sector. GoC=R+D+
- 2011: Estimate informed by reported data. National estimates are adjusted to include immunizations occurring in the private sector. GoC=R+D+





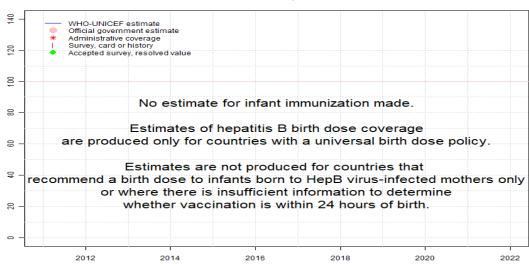
	2011	2012	2013	2014	2015	2016	2017	2018	2019	2020	2021	2022
Estimate	99	99	99	98	99	92	89	99	99	89	87	98
Estimate GoC	•	•	•	•	•	•	••	••	••	•	•	•
Official	NA											
Administrative	NA											
Survey	NA											

- ••• Estimate is supported by reported data [R+], coverage recalculated with an independent denominator from the World Population Prospects: 2022 revision from the UN Population Division (D+), and at least one supporting survey within 2 years [S+]. While well supported, the estimate still carries a risk of being wrong.
- •• Estimate is supported by at least one data source; [R+], [S+], or [D+]; and no data source, [R-], [D-], or [S-], challenges the estimate.
- There are no directly supporting data; or data from at least one source; [R-], [D-], [S-]; challenge the estimate.

In all cases these estimates should be used with caution and should be assessed in light of the objective for which they are being used.

- For this revision, coverage estimates for the first dose of rubella containing vaccine are based on WHO and UNICEF estimates of coverage of measles containing vaccine. Nationally reported coverage of rubella containing vaccine is not taken into consideration nor are they represented in the the accompanying graph and data table.
- 2022: Estimate based on estimated MCV1. National estimates are adjusted to include immunizations occurring in the private sector. No nationally representative household survey within the last 5 years. WHO and UNICEF are aware of a planned national EPI coverage survey and await the final results. Reported official coverage reflects the contribution of services delivered in the private sector beyond those provided in the public sector. Estimate challenged by: D-
- 2021: Estimate informed by estimated MCV1 coverage level. National estimates are adjusted to include immunizations occurring in the private sector. Official estimate excluded because of the unexplained difference between administrative and official coverage, which is inconsistent across vaccine doses. Estimate of 87 percent changed from previous revision value of 77 percent. Estimate challenged by: R-
- 2020: Estimate based on estimated MCV1 coverage. National estimates are adjusted to include immunizations occurring in the private sector. Official estimate excluded because the difference between administrative and official coverage is unexplained. Official coverage estimates present an inconsistent trend between 2019 and 2020. Estimate challenged by:
- 2019: Estimate based on estimated MCV1. National estimates are adjusted to include immunizations occurring in the private sector. GoC=R+D+
- 2018: Estimate based on estimated MCV1. National estimates are adjusted to include immunizations occurring in the private sector. GoC=R+ D+
- 2017: Estimate based on estimated MCV1. National estimates are adjusted to include immunizations occurring in the private sector. GoC=R+ D+
- 2016: Estimate based on estimated MCV1. National estimates are adjusted to include immunizations occurring in the private sector. Estimate challenged by: D-
- 2015: Estimate based on estimated MCV1. National estimates are adjusted to include immunizations occurring in the private sector. Estimate challenged by: D-
- 2014: Estimate based on estimated MCV1. National estimates are adjusted to include immunizations occurring in the private sector. Estimate challenged by: D-
- 2013: Estimate based on estimated MCV1. National estimates are adjusted to include immunizations occurring in the private sector. Estimate challenged by: D-
- 2012: Estimate based on estimated MCV1. National estimates are adjusted to include immunizations occurring in the private sector. Estimate challenged by: D-
- 2011: Estimate based on estimated MCV1. National estimates are adjusted to include immunizations occurring in the private sector. Estimate challenged by: D-



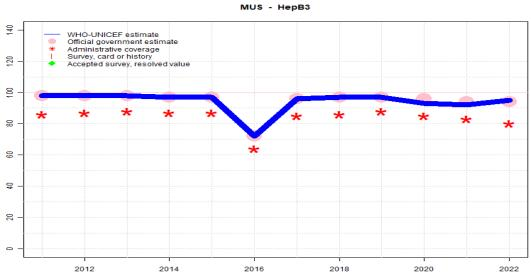


	2011	2012	2013	2014	2015	2016	2017	2018	2019	2020	2021	2022
Estimate	NA											
Estimate GoC	NA											
Official	NA											
Administrative	NA											
Survey	NA											

- ••• Estimate is supported by reported data [R+], coverage recalculated with an independent denominator from the World Population Prospects: 2022 revision from the UN Population Division (D+), and at least one supporting survey within 2 years [S+]. While well supported, the estimate still carries a risk of being wrong.
- •• Estimate is supported by at least one data source; [R+], [S+], or [D+]; and no data source, [R-], [D-], or [S-], challenges the estimate.
- There are no directly supporting data; or data from at least one source; [R-], [D-], [S-]; challenge the estimate.

In all cases these estimates should be used with caution and should be assessed in light of the objective for which they are being used.

Mauritius - HepB3



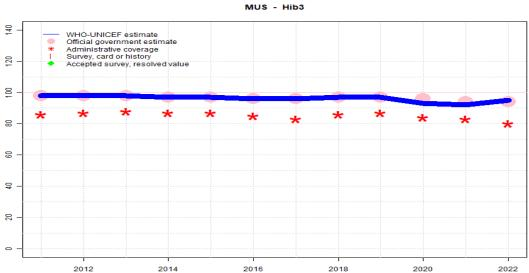
	2011	2012	2013	2014	2015	2016	2017	2018	2019	2020	2021	2022
Estimate	98	98	98	97	97	72	96	97	97	93	92	95
Estimate GoC	•	•	•	•	•	•	•	•	•	•	•	•
Official	98	98	98	97	97	72	96	97	97	96	94	94
Administrative	86	87	88	87	87	64	85	86	88	85	83	80
				NA								

The WHO and UNICEF estimates of national immunization coverage (wuenic) are based on data and information that are of varying, and, in some instances, unknown quality. Beginning with the 2011 revision we describe the grade of confidence (GoC) we have in these estimates. As there is no underlying probability model upon which the estimates are based, we are unable to present classical measures of uncertainty, e.g., confidence intervals. Moreover, we have chosen not to make subjective estimates of plausibility/certainty ranges around the coverage. The GoC reflects the degree of empirical support upon which the estimates are based. It is not a judgment of the quality of data reported by national authorities.

- ••• Estimate is supported by reported data [R+], coverage recalculated with an independent denominator from the World Population Prospects: 2022 revision from the UN Population Division (D+), and at least one supporting survey within 2 years [S+]. While well supported, the estimate still carries a risk of being wrong.
- •• Estimate is supported by at least one data source; [R+], [S+], or [D+]; and no data source, [R-], [D-], or [S-], challenges the estimate.
- There are no directly supporting data; or data from at least one source; [R-], [D-], [S-]; challenge the estimate.

In all cases these estimates should be used with caution and should be assessed in light of the objective for which they are being used.

- 2022: Estimate informed by estimated DTP3 coverage level. National estimates are adjusted to include immunizations occurring in the private sector. No nationally representative household survey within the last 5 years. WHO and UNICEF are aware of a planned national EPI coverage survey and await the final results. Reported official coverage reflects the contribution of services delivered in the private sector beyond those provided in the public sector. Estimate challenged by: D-R-
- 2021: The 2021 estimated coverage is on estimated DTP3 coverage. National estimates are adjusted to include immunizations occurring in the private sector. Official estimate excluded because of the unexplained difference between administrative and official coverage, which is inconsistent across vaccine doses. Estimate challenged by: D-R-
- 2020: Estimate based on difference in administrative coverage between 2019 and 2020 applied to the 2019 estimated coverage. National estimates are adjusted to include immunizations occurring in the private sector. Official estimate excluded because the difference between administrative and official coverage is unexplained. Official coverage estimates present an inconsistent trend between 2019 and 2020. Estimate challenged by: R-
- 2019: Estimate informed by reported data. National estimates are adjusted to include immunizations occurring in the private sector. Estimate challenged by: D-
- 2018: Estimate informed by reported data. National estimates are adjusted to include immunizations occurring in the private sector. Estimate challenged by: D-
- 2017: Estimate informed by reported data. National estimates are adjusted to include immunizations occurring in the private sector.. Estimate challenged by: D-
- 2016: Estimate informed by reported data. National estimates are adjusted to include immunizations occurring in the private sector. Decline in reported coverage due in part to a change in the recommended schedule from 6-10-14 weeks prior to 2016 to recommended HepB vaccine administration at 6 and 10 weeks and at 9 months. Programme notes that this is the first recommended vaccine at nine months of age. Estimate challenged by: D-
- 2015: Estimate informed by reported data. National estimates are adjusted to include immunizations occurring in the private sector. Estimate challenged by: D-
- 2014: Estimate informed by reported data. National estimates are adjusted to include immunizations occurring in the private sector. Estimate challenged by: D-
- 2013: Estimate informed by reported data. National estimates are adjusted to include immunizations occurring in the private sector. Estimate challenged by: D-
- 2012: Estimate informed by reported data. National estimates are adjusted to include immunizations occurring in the private sector. Estimate challenged by: D-
- 2011: Estimate informed by reported data. National estimates are adjusted to include immunizations occurring in the private sector. Estimate challenged by: D-

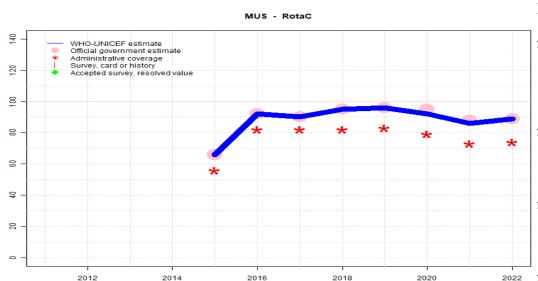


	2011	2012	2013	2014	2015	2016	2017	2018	2019	2020	2021	2022
Estimate	98	98	98	97	97	96	96	97	97	93	92	95
Estimate GoC	•	•	•	•	•	•	•	•	•	•	•	•
Official	98	98	98	97	97	96	96	97	97	96	94	94
Administrative	86	87	88	87	87	85	83	86	87	84	83	80
Survey	NA											

- ••• Estimate is supported by reported data [R+], coverage recalculated with an independent denominator from the World Population Prospects: 2022 revision from the UN Population Division (D+), and at least one supporting survey within 2 years [S+]. While well supported, the estimate still carries a risk of being wrong.
- •• Estimate is supported by at least one data source; [R+], [S+], or [D+]; and no data source, [R-], [D-], or [S-], challenges the estimate.
- There are no directly supporting data; or data from at least one source; [R-], [D-], [S-]; challenge the estimate.

In all cases these estimates should be used with caution and should be assessed in light of the objective for which they are being used.

- 2022: Estimate informed by estimated DTP3 coverage level. National estimates are adjusted to include immunizations occurring in the private sector. No nationally representative household survey within the last 5 years. WHO and UNICEF are aware of a planned national EPI coverage survey and await the final results. Reported official coverage reflects the contribution of services delivered in the private sector beyond those provided in the public sector. Estimate challenged by: D-R-
- 2021: The 2021 estimated coverage is on estimated DTP3 coverage. National estimates are adjusted to include immunizations occurring in the private sector. Official estimate excluded because of the unexplained difference between administrative and official coverage, which is inconsistent across vaccine doses. Estimate challenged by: D-R-
- 2020: Estimate based on difference in administrative coverage between 2019 and 2020 applied to the 2019 estimated coverage. National estimates are adjusted to include immunizations occurring in the private sector. Official estimate excluded because the difference between administrative and official coverage is unexplained. Official coverage estimates present an inconsistent trend between 2019 and 2020. Estimate challenged by: R-
- 2019: Estimate informed by reported data. National estimates are adjusted to include immunizations occurring in the private sector. Estimate challenged by: D-
- 2018: Estimate informed by reported data. National estimates are adjusted to include immunizations occurring in the private sector. Estimate challenged by: D-
- 2017: Estimate informed by reported data. National estimates are adjusted to include immunizations occurring in the private sector. Estimate challenged by: D-
- 2016: Estimate informed by reported data. Programme reports one month vaccine stockout. National estimates are adjusted to include immunizations occurring in the private sector. Estimate challenged by: D-
- 2015: Estimate informed by reported data. National estimates are adjusted to include immunizations occurring in the private sector. Estimate challenged by: D-
- 2014: Estimate informed by reported data. National estimates are adjusted to include immunizations occurring in the private sector. Estimate challenged by: D-
- 2013: Estimate informed by reported data. National estimates are adjusted to include immunizations occurring in the private sector. Estimate challenged by: D-
- 2012: Estimate informed by reported data. National estimates are adjusted to include immunizations occurring in the private sector. Estimate challenged by: D-
- 2011: Estimate informed by reported data. National estimates are adjusted to include immunizations occurring in the private sector. Estimate challenged by: D-

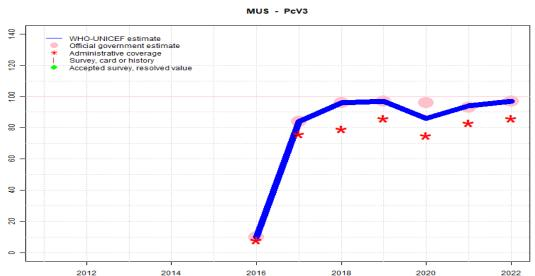


	2011	2012	2013	2014	2015	2016	2017	2018	2019	2020	2021	2022
Estimate	NA	NA	NA	NA	66	92	90	95	96	92	86	89
Estimate GoC	NA	NA	NA	NA	•	•	•	•	•	•	•	•
Official	NA	NA	NA	NA	66	92	90	95	96	95	88	89
Administrative	NA	NA	NA	NA	56	82	82	82	83	79	73	74
Survey	NA											

- ••• Estimate is supported by reported data [R+], coverage recalculated with an independent denominator from the World Population Prospects: 2022 revision from the UN Population Division (D+), and at least one supporting survey within 2 years [S+]. While well supported, the estimate still carries a risk of being wrong.
- •• Estimate is supported by at least one data source; [R+], [S+], or [D+]; and no data source, [R-], [D-], or [S-], challenges the estimate.
- There are no directly supporting data; or data from at least one source; [R-], [D-], [S-]; challenge the estimate.

In all cases these estimates should be used with caution and should be assessed in light of the objective for which they are being used.

- 2022: Estimate informed by reported data. National estimates are adjusted to include immunizations occurring in the private sector. No nationally representative household survey within the last 5 years. WHO and UNICEF are aware of a planned national EPI coverage survey and await the final results. Reported official coverage reflects the contribution of services delivered in the private sector beyond those provided in the public sector. Estimate challenged by: D-
- 2021: The 2021 estimated coverage is based on difference in administrative coverage between 2020 and 2021 applied to the 2020 estimated coverage. National estimates are adjusted to include immunizations occurring in the private sector. Official estimate excluded because of the unexplained difference between administrative and official coverage, which is inconsistent across vaccine doses. Estimate challenged by: D-R-
- 2020: Estimate based on difference in administrative coverage between 2019 and 2020 applied to the 2019 estimated coverage. National estimates are adjusted to include immunizations occurring in the private sector. Official estimate excluded because the difference between administrative and official coverage is unexplained. Official coverage estimates present an inconsistent trend between 2019 and 2020. Estimate challenged by: D-R-
- 2019: Estimate informed by reported data. National estimates are adjusted to include immunizations occurring in the private sector. Estimate challenged by: D-
- 2018: Estimate informed by reported data. National estimates are adjusted to include immunizations occurring in the private sector. Estimate challenged by: D-
- 2017: Estimate informed by reported data. National estimates are adjusted to include immunizations occurring in the private sector. Estimate challenged by: D-
- 2016: Estimate informed by reported data. National estimates are adjusted to include immunizations occurring in the private sector. Estimate challenged by: D-
- 2015: Estimate informed by reported data. Rotavirus vaccine introduced in March 2015. National estimates are adjusted to include immunizations occurring in the private sector. Estimate challenged by: D-



	2011	2012	2013	2014	2015	2016	2017	2018	2019	2020	2021	2022
Estimate	NA	NA	NA	NA	NA	10	84	96	97	86	94	97
Estimate GoC	NA	NA	NA	NA	NA	•	••	•	•	•	•	•
Official	NA	NA	NA	NA	NA	10	84	96	97	96	93	97
Administrative	NA	NA	NA	NA	NA	8	76	79	86	75	83	86
Survey	NA											

- ••• Estimate is supported by reported data [R+], coverage recalculated with an independent denominator from the World Population Prospects: 2022 revision from the UN Population Division (D+), and at least one supporting survey within 2 years [S+]. While well supported, the estimate still carries a risk of being wrong.
- •• Estimate is supported by at least one data source; [R+], [S+], or [D+]; and no data source, [R-], [D-], or [S-], challenges the estimate.
- There are no directly supporting data; or data from at least one source; [R-], [D-], [S-]; challenge the estimate.

In all cases these estimates should be used with caution and should be assessed in light of the objective for which they are being used.

- 2022: Estimate informed by reported data. National estimates are adjusted to include immunizations occurring in the private sector. No nationally representative household survey within the last 5 years. WHO and UNICEF are aware of a planned national EPI coverage survey and await the final results. Reported official coverage reflects the contribution of services delivered in the private sector beyond those provided in the public sector. Estimate challenged by: D-
- 2021: The 2021 estimated coverage is based on difference in administrative coverage between 2020 and 2021 applied to the 2020 estimated coverage. National estimates are adjusted to include immunizations occurring in the private sector. Official estimate excluded because of the unexplained difference between administrative and official coverage, which is inconsistent across vaccine doses. Estimate challenged by: D-R-
- 2020: Estimate based on difference in administrative coverage between 2019 and 2020 applied to the 2019 estimated coverage. National estimates are adjusted to include immunizations occurring in the private sector. Official estimate excluded because the difference between administrative and official coverage is unexplained. Official coverage estimates present an inconsistent trend between 2019 and 2020. Estimate challenged by: D-R-
- 2019: Estimate informed by reported data. National estimates are adjusted to include immunizations occurring in the private sector. Estimate challenged by: D-
- 2018: Estimate informed by reported data. National estimates are adjusted to include immunizations occurring in the private sector. Estimate challenged by: D-
- 2017: Estimate informed by reported data. National estimates are adjusted to include immunizations occurring in the private sector. GoC=R+D+
- 2016: Estimate informed by reported data. Pneumococcal conjugate vaccine introduced during 2016. National estimates are adjusted to include immunizations occurring in the private sector. GoC=Assigned by working group. GoC assigned to maintain consistency across vaccines.

Mauritius: WHO and UNICEF estimates of immunization coverage, 2022 revision

Further information and estimates for previous years are available at:

https://data.unicef.org/topic/child-health/immunization/

https://immunizationdata.who.int/listing.html